MOODY'S

PRE-SALE REPORT

Paragon Mortgages (No. 20) PLC

RMBS/BTL/UK

Provisional Ratings

Closing Date [17 July] 2014

Table of Contents

PROVISIONAL RATINGS	1
ASSET SUMMARY (£239.4 MILLION PROVISIONAL POOL CUT-OFF DATE AS	
OF 31/05/2014*)	1
ASSET SUMMARY (CONTINUED)	2
LIABILITIES, CREDIT ENHANCEMENT AND LIQUIDITY	2
COUNTERPARTIES	3
MOODY'S VIEW	4
STRENGTHS AND CONCERNS	6
STRUCTURE, LEGAL ASPECTS AND ASSOCIATED RISKS	8
ORIGINATOR PROFILE, SERVICER PROFILE AND OPERATING RISKS	12
COLLATERAL DESCRIPTION (PROVISIONAL POOL AS OF	
31/05/2014)	14
CREDIT ANALYSIS	15
BENCHMARK ANALYSIS	18
PARAMETER SENSITIVITIES	23
MONITORING	23
REPRESENTATIONS AND WARRANTIES	24
MOODY'S RELATED RESEARCH	25
APPENDIX 1: SUMMARY OF	
ORIGINATOR'S UNDERWRITING	26
	26
APPENDIX 2: SUMMARY OF SERVICER'S COLLECTION	
	28
	-

Analyst Contacts

Emily Rombeau Associate Analyst +44.20.7772.1786 emily.rombeau@moodys.com Annabel Schaafsma Associate Managing Director e +44.20.7772.8761 annabel.schaafsma@moodys.com

» contacts continued on the last page

Series	Rating	Amount (million)	% of Notes/	Legal Final Maturity	Coupon	Subordi- nation*	Reserve Fund**	Total Credit Enhance- ment***
A	Aaa(sf)	£[•]	[91.14]	November 2041	3mL+[•]%	[8.86]%	[3.0]%	[11.86]%
В	Aa1(sf)	£[•]	[6.86]	November 2041	3mL+[•]%	[2.0]%	[3.0]%	[5.0]%
D	Not rated	£[•]	[2.0]	November 2041	3mL+[•]%	0.0%	0.0%	0.0%
Total		£[•]	100.0					

The rating addresses the expected loss posed to investors by the legal final maturity. Moody's ratings address only the credit risks associated with the transaction. Other non-credit risks have not been addressed, but may have a significant effect on yield to investors. * At close.

** As a % of total notes

*** No benefit attributed to excess spread.

The subject transaction is a static cash securitisation of buy-to-let mortgages extended to obligors located in England and Wales. Subject to certain conditions there will be prefunding in the transaction whereby additional loans will be added by [31 October 2014] (in an amount up to \pounds [65] million, i.e. [18.6]% of the principal amount of the notes to be issued, such figures being based on a \pounds [350] million pool size). The final pool is also expected to contain loans (in an amount equal to \pounds [113.5] million, i.e. [32.4]% of the notes to be issued) currently held in an existing RMBS securitisation transaction, Paragon Mortgages (No. 16) plc. Such loans are expected to be added to the mortgage pool on or around the closing date but have been included in the provisional pool for the purpose of the analysis.

Asset Summary (£239.4 million provisional pool cut-off date as of 31/05/2014*)

Seller(s)/originator(s):	Paragon Mortgages (2010) Limited ("PML", a wholly-owned subsidiary of	
	Paragon)	
	Idem Capital Securities Limited ("Idem", a wholly owned subsidiary of Paragon)	
Servicer(s):	Paragon Mortgages (2010) Limited	
	Paragon Finance PLC	
Receivables:	First ranking buy-to-let mortgage loans to individuals and corporate borrowers secured by property located in England and Wales.	
Methodologies Used:	» Moody's Approach to Rating RMBS Using the MILAN Framework, March 2014 (SF360375)	

Asset Summary (Continued)

Models Used:	MILAN (UK settings) & ABSROM
Total Amount:	Up to \pounds [350] million comprised of:
	(i) £[113.5] million of mortgage loans originated by PML and which are currently held in an existing RMBS
	securitisation transaction by Paragon Mortgages (No. 16) plc ("PM16"). The PM16 loans are expected to
	be bought back by PML and sold to the issuer on or around the closing date.
	(ii) \pounds [167.8] million of mortgage loans originated by PML and completed by the closing date
	(iii) \pounds [3.7] million of mortgage loans acquired by Idem (the "Idem mortgages"),
	(iv) Up to \pounds [65] million of pre-funded loans to be originated by PML and to complete by [31 October 2014].
Length of Revolving Period:	Static, although there is prefunding in the deal; new loans can be added on or before [31 October 2014].
Number of Borrowers:	[1,382]
WA Remaining Term:	[18.69] years
WA Seasoning:	[17.58] months
Interest Basis:	[24.47]% fixed rate up to April 2019
	[30.15]% floating rate loans indexed to 3 month LIBOR
	[44.51]% loans linked to Paragon's SVR
	[0.86]% loans linked to the Bank of England base rate (Idem loans only)
WA Current LTV:	[70.25]%
WA Original LTV:	[70.88]%
Moody's calculated WA indexed LTV:	[67.92]%
Borrower credit profile:	100% prime borrowers
Delinquency Status:	
Less than 30 days in arrears	[0.27]%
Greater than 30 days in arrears	[0.06]%
Borrower concentration:	
Top 10 borrower concentration	[3.44]%
Top 20 borrower concentration	[6.18]%

*The asset summary is computed from the closing pool as supplied to Moody's and which comprises (1) £[122.1] million loans originated by PML (2) £[3.7] million acquired by Idem and (3) the £[113.5] million PM16 loans originated by PML. All loans in the provisional pool are completed mortgage loans.

Liabilities, Credit Enhancement and Liquidity

Excess Spread At Closing:	[2.75]% annualised excess spread at closing (assuming 0.30% senior fees). A portion of this excess spread - after payment of the administrator subordinated fee and the issue servicers provider fees - will be available to provide additional funds to repay the Class A and the Class B Notes should they not be called at the call option date in August 2018.
Credit Enhancement/Reserves:	[2.75]% Excess spread [3.0]% Non-amortising reserve fund (First Loss Fund) at close, building up to [4.0]% of closing note balance in the event where (i) 60 days + arrears exceed [3.0]% or (ii) cumulative losses exceed [2.0]% of the original notes' balance. Subordination of the Class D notes
Form of Liquidity:	Principal to pay interest mechanism, with the availability of principal receipts in respect of Class B interest being subject to the debit balance of the PDL not exceeding certain limits. Margin reserve to cover negative drag from the prefunding and the further advance reserves. Reserve fund. [3.0]% of the aggregate of the Class A and Class B Notes outstanding is ring-fenced within the Reserve Fund for the payment of senior expenses and interest on the Class A and Class B Notes (subject however to certain conditions in the case of Class B Notes). There is a shortfall fund to which the subordinated lender can credit funds so that it can meet the minimum margin requirements.
Number of Interest Payments Covered by Liquidity:	Liquidity covers the equivalent of [5.6] months interest payments at a Libor of 5.7%. Interest payments are made quarterly so this is equivalent to more than one quarterly payment.
Interest Payments:	Quarterly in arrears on each payment date
Principal Payments:	Quarterly pass-through on each payment date
Payment Dates:	15 th of February, May, August and November First payment date: 15 November 2014
Hedging Arrangements:	There are non balance guaranteed swaps for the fixed loans however the SVR, BBR and Libor-linked loans will be unhedged.

This publication does not announce a credit rating action. For any credit ratings referenced in this publication, please see the ratings tab on the issuer/entity page on <u>www.moodys.com</u> for the most updated credit rating action information and rating history.

Counterparties

lssuer:	Paragon Mortgages (No. 20) PLC
Sellers/Originators:	Paragon Mortgages (2010) Limited ("PML"), a wholly owned subsidiary of Paragon (Not rated)
	Idem Capital Securities Limited ("Idem", a wholly owned subsidiary of Paragon)
Servicer(s):	Paragon Mortgages (2010) Limited
	Paragon Finance PLC
Back-up Servicer(s):	Homeloan Management Limited (Not rated), owned by Skipton Building Society (Ba1 / NP)
Back-up Servicer Facilitator:	Intertrust Trustee (UK) Limited (Not rated)
Cash Manager:	Paragon Mortgages (2010) Limited
Back-up Cash Manager:	Homeloan Management Limited
Calculation Agent/Computational agent:	Citibank, N.A., London Branch (A2/P-1)
Back-up Calculation/Computational Agent:	N/A
Swap Counterparties:	Macquarie Bank Limited (A2/P-1)
	Lloyds Bank plc (A1/P-1)
Issuer Account Bank:	Barclays Bank plc (A2/P-1)
Collection Account Bank:	Barclays Bank plc (A2/P-1) in respect of the PML mortgages
	National Westminster Bank plc ("Natwest", Baa1/P-2) in respect of the Idem mortgages
Paying Agent:	Citibank, N.A., London Branch
Trustee:	Citicorp Trustee Company Limited (Not rated)
Issuer Administrator/Corporate Service Provider:	Paragon Mortgages (2010) Limited
Arrangers:	Macquarie Bank Limited, London Branch
	Lloyds Bank plc
Joint Lead Manager(s):	Lloyds Bank plc
	Macquarie Bank Limited, London Branch
	Morgan Stanley & Co. International plc
Subordinated Lender	Paragon Finance PLC

Moody's View

Outlook for the Sector:	Positive
Unique Feature:	Collateral:
	Up to [18.6]% Prefunding in the deal (as a proportion of the final \pounds [350] million pool)
	[32.4]% of loans in the final pool will be repurchased from an existing RMBS securitisation transaction
	(Paragon Mortgages (No.16) plc) by PML and subsequently sold to the issuer on the closing date.
	A \pounds [3.0] million further advance reserve will be funded at closing out of the \pounds [65] million prefunding
	reserve.
	Structure:
	The replacement trigger placed on Barclays Bank plc as account bank is A3, which is lower than the A2/P-
	1 level seen in typical UK RMBS transactions.
	The replacement trigger placed on both Barclays Bank plc and National Westminster Bank plc as collection account banks is Baa3, which is lower than the A2/P-1 level seen in typical in UK RMBS transactions.
	The replacement trigger placed on Lloyds Bank plc as swap counterparty is Baa1, which is lower than the A3/P-2 level typically seen in UK RMBS transactions.
Degree of Linkage to Originator:	Originator group companies performs servicing and cash bond management replacement although a back-up has been appointed at close.
Originator's Securitisation History:	
# of Precedent Transactions in Sector:	25
% of Book Securitised:	82%
Behaviour of Precedent Transactions:	» Performance of Paragon transactions has been consistently better than the buy-to-let sector average.
	» Due to the downturn in the UK housing market in November 2010, as part of its BTL portfolio review,
	Moody's increased its expected loss in all nine of Paragon's deals which closed since May 2004. The MILAN CE were not increased.
	» On 21 February 2013 Moody's confirmed the Aaa(sf) ratings of the senior notes in eight Paragon
	mortgage transactions following the addition of a back-up servicer facilitator and the incorporation o
	estimation language in the transaction documents to ensure continuity of payments in case of
	servicer disruption. At the same time, Moody's downgraded the Class A notes to Aa3(sf), Class B
	notes to A1(sf) and Class C notes to A3(sf) in Paragon Mortgages No. 14 plc due to limited credit
	enhancement and the transaction being excluded from the restructuring process. This rating action
	concluded the review for downgrade initiated by Moody's on 14 October 2011 following the downgrade of Skipton Building Society to Ba1/NP from Baa1/P-2.
	» Following the introduction of Moody's updated approach to assessing swap counterparty linkage in
	structured finance transaction, on 14 November 2013 Moody's placed on review for downgrade 26
	classes of notes in 4 Paragon mortgage transactions due to swap counterparty exposure.
	» In March 2014, due to exposure to Royal Bank of Scotland ("RBS", Baa1/P-2) as currency swap
	counterparty, Moody's downgraded in Paragon Mortgages No.7 plc the senior notes to A1(sf) and the
	mezzanine notes to Baa3(sf). Moody's also increased the MILAN assumption from 13% to 14.5% to
	reflect the high borrower concentration, with the top 20 borrowers accounting for 13.26% of the
	remaining outstanding pool.
	» On 6 May 2014, Moody's downgraded the senior and mezzanine notes in Paragon Mortgages No. 9 plc to Aa1(sf) from Aaa(sf) and to A1(sf) from Aa3(sf). The rating action was also prompted by the
Kou Differences between Subject and	exposure to RBS as swap counterparty.
Key Differences between Subject and Precedent Transactions:	Assets: Lower overall LTV's
	[32.4]% of loans in the final pool will be repurchased from an existing RMBS securitisation transaction
	(Paragon Mortgages (No.16)) by PML and subsequently sold to the issuer on the closing date.
	The pre-funding conditions will be limited to (i) the top 20 borrower concentration not exceeding
	£[30,000,000] and (ii) Moody's providing a rating agency confirmation.
	A \pounds [3.0] million further advance reserve will be funded at closing out of the \pounds [65] million prefunding
	reserve.
	Liabilities:
	Compared with the previous Paragon transactions (except for Paragon Mortgages (No. 19) plc), the issue
	is an orphan company which simplifies the legal analysis of the transaction.
	Liquidity amount of reserve fund is available from close (in previous deals except Paragon Mortgages
	No.16 plc this is following breach of an arrears trigger).
Portfolio Polativo Porformanco	A back up servicer facilitator is present and the transaction contains estimation language.
Portfolio Relative Performance:	[1.25]%- lower than prior Paragon transactions due to (i) the WA current LTV for the pool of [70.25]%
Expected Loss/Ranking:	and (ii) the inclusion of the PM16 loans with a good historical performance record.
MILAN CE/Ranking:	[12]% - lower than prior Paragon transactions due to (i) the WA current LTV for the pool of [70.25]% and
	(ii) the inclusion of the PM16 loans with a good historical performance record.

Weighted-Average Aaa Stress Rate For House Prices for a benchmark loan:	[29.64]%
Potential Rating Sensitivity:	
Chart Interpretation:	At the time the rating was assigned, the model output indicated that Class A would have achieved a Aaa(sf) rating even if the expected loss was as high as [1.9]%, MILAN CE increased to [19.2]% and all other factors were constant.
Factors Which Could Lead to a Downgrade:	Deterioration of the underlying collateral beyond modelled stress Deterioration in the notes available credit enhancement Significant deterioration in the credit quality of the transaction counterparties Unforeseen legal or regulatory changes
Factors Which Could Lead to an Upgrade	Performance of the underlying collateral better than Moody's expectations Deleveraging of the capital structure Improvements in the credit quality of the transaction counterparties

TABLE 1*:

Tranche A

		MILAN CE Output		
	12.0%	14.4%	16.8%	19.2%
1.25%	Aaa*	Aaa(0)	Aaa(0)	Aaa(0)
1.9%	Aaa(0)	Aaa(0)	Aaa(0)	Aaa(0)
2.5%	Aaa(0)	Aaa(0)	Aaa(0)	Aa1(1)
3.75%	Aaa(0)	Aaa(0)	Aaa(0)	Aa1(1)
	1.9% 2.5%	1.25% Aaa* 1.9% Aaa(0) 2.5% Aaa(0)	12.0% 14.4% 1.25% Aaa* Aaa(0) 1.9% Aaa(0) Aaa(0) 2.5% Aaa(0) Aaa(0)	12.0% 14.4% 16.8% 1.25% Aaa* Aaa(0) Aaa(0) 1.9% Aaa(0) Aaa(0) Aaa(0) 2.5% Aaa(0) Aaa(0) Aaa(0)

TABLE 2*:

```
Tranche B
```

		MILAN CE Output			
		12.0%	14.4%	16.8%	19.2%
Median Expected Loss	1.25%	Aa1*	Aa1(0)	Aa1(0)	Aa1(0)
	1.9%	Aa1(0)	Aa1(0)	Aa1(0)	Aa1(0)
	2.5%	Aa1(0)	Aa1(0)	Aa1(0)	Aa2(1)
	3.75%	Aa1(0)	Aa1(0)	Aa2(1)	Aa2(1)

* Results under base case assumptions indicated by asterisk '*'. Change in model-indicated rating (# of notches) is noted in parentheses.

Strengths and Concerns

Strengths:

- Asset quality: The high quality of the collateral held in the pool relative to the UK BTL sector average. Particular strengths include:
 - Inclusion of seasoned loans from PM16: the final pool is expected to comprise [32.4]% loans originated by PML and currently held by Paragon Mortgages (No. 16) plc ("PM16"), an existing RMBS securitisation that closed in November 2011. To date, the PM16 transaction has performed in line with Moody's expectations and benefits from [2.62] years seasoning on average, meaning that the expected weighted average seasoning of the final pool will be slightly higher than in previous Paragon transactions (around [1.05] years).
 - Low LTV's: Maximum LTV of loans included in the pool is 80% (before accounting for fees) compared with 85% for prior Paragon deals. For loans above £500k, £1 million and £2 million the LTV is restricted to 80%, 75% and 70%, respectively. The average original, current and indexed LTV are all around 70% and this compares favourably with the overall buy-to-let market;
 - No borrowers have been subject to any bankruptcy individual voluntary arrangement or county court judgments.
 - Experience of Paragon in the buy-to-let sector:
 - Paragon's lending decision takes into account the value of the underlying property in the case of asset sale and the value of the underlying rental cashflows. Valuation reports include comparables on both the sale value and rental cashflows;
 - Senior management has 12 years experience on average;
 - The performance of existing Paragon deals has been better than the BTL sector average (please see "Benchmark Analysis" for more details).

Concerns and Mitigants:

Moody's committees particularly focused on the following factors, listed in order of those most likely to affect the ratings:

- » Operational Risk: Paragon is not rated by Moody's and group companies are the originator, servicer and cash manager in the transaction. The deal is therefore exposed to counterparty and operational risk.
- » In mitigation there is:
 - a warm back-up cash manager
 - a warm back-up servicer,
 - a back-up servicer facilitator,
 - the transaction has the equivalent of [5.6] months of liquidity
 - language in the transaction documents to enable payments to noteholders to be made using estimated amounts in the event of relevant information on cash balances not being available.
- » Please see treatment of concerns for more information on this.
- Prefunding: The structure allows additional loans to be » added to the pool on or before [31 October 2014]. Prefunding in the deal will equal [18.6]% of the principal amount of the notes to be issued, with up to £[65] million of pre-funded loans expected to complete by [31 October 2014]. This potentially introduces additional risks as the asset quality could deteriorate compared to that at close. In mitigation, the addition of pre-funded loans is conditional upon the top 20 borrower concentration not exceeding [8.57]% and Moody's providing a rating agency confirmation. In addition, any funds in the prefunding reserve not used by [October 2014] will be released and used to repay Class A Notes. Please see "Treatment of concerns" for further details.
- Borrower concentration: It is expected that there will be only around [2,000] borrowers in the final pool of £[350] million following prefunding with currently [1,382] in the £[239.4] million provisional pool (including the PM16 loans). This concentration risk means that the deal is potentially exposed to a significant loss if the performance of a small number of individuals is worse than expected. For example the top 20 borrowers account for [6.18]% of the balance of the provisional pool and there is a representation that the top 20 borrower exposure should not exceed

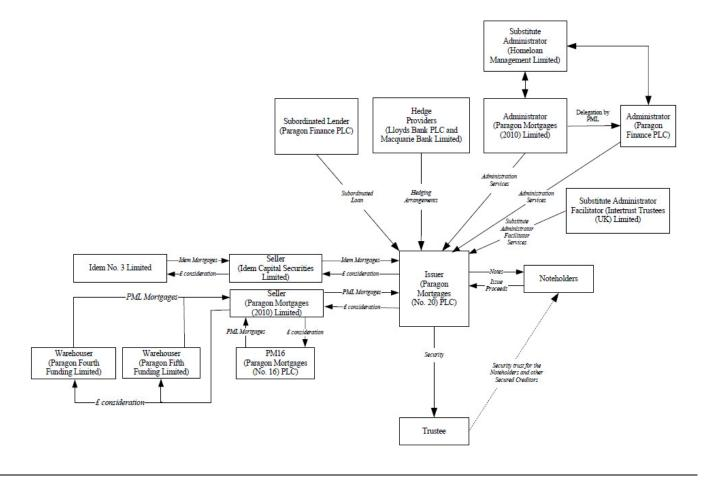
£[30,000,000] in the final pool, thereby limiting the exposure to [8.57]%. Moody's took this risk into account when determining the MILAN CE number and the expected loss for the pool. Please see "Treatment of concerns" for further details.

- » Absence of basis swap: there is no swap in the deal to hedge the basis risk and as such the deal is exposed to the basis mismatch between the variable rate payments made to noteholders and the variable rate received under the mortgage loans. Please see "Treatment of concerns" for more details and an explanation of how Moody's has stressed the asset yield.
- » Eligible Investments: the replacement trigger placed on Barclays Bank plc as account bank is A3, which is lower than the A2/P-1 level seen in typical UK RMBS transactions. This is however in line with Moody's eligible investment and bank guidelines taking into consideration the degree of linkage between the account bank and the credit quality of the issued notes. Please see "Treatment of Concerns" for more details.
- Receiver of rent: Paragon has used receiver of rent as means of controlling arrears and losses since 1999.
 Moody's believes that should the house prices weaken significantly then this could lead to an increase in loss

severities. This would follow as in a severe recession a receiver of rent may be unable to successfully re-let a vacant property and so repossession would occur in any case but with a lag and an increased loss severity. Additionally, excess spread can leak out of the transaction instead of covering losses and amortising the notes down as in the case of repossession. Finally, this is an operationally more complex method of resolving payment problems compared with attempting to foreclosure sooner which could be compounded in cases where the servicer itself is under financial pressure. In today's economic recovery scenario, this has yielded positive results to date with Paragon performance metrics comparing favourably to the sector average. This is because a growing proportion of the UK population is relying on the private rental sector due to either lifestyle choices or affordability constraints as credit conditions remain tight despite the recent increase in mortgage lending and initiatives designed to boost the credit supply. Moody's MILAN and Expected loss numbers take the use of receiver of rent into account.

Structure, Legal Aspects and Associated Risks

EXHIBIT 1 Structure Chart



Allocation of payments/pre accelerated revenue waterfall:

On each quarterly payment date, the issuer's available funds (i.e. interest amounts received from the portfolio, the reserve fund, and interest earned on the issuer's account) will be applied in the following simplified order of priority:

- 1. Senior expenses & senior administration fee;
- 2. Payments to the Swap counterparties;
- 3. Interest on Class A;
- 4. PDL on Class A;
- 5. Interest on Class B;
- 6. PDL on Class B;
- 7. Issuer Profit;
- 8. Remaining PDL outstanding;
- 9. First Loss Fund replenishment;
- 10. Payments due to third parties;

- Interest on Class D (until call option date in May 2017);
- 12. Junior administration fees;
- 13. Excess spread to pay down Class A and Class B Notes after call option date in August 2018 ;
- 14. Interest on Class D (from August 2018 onwards); and
- 15. Amounts due on the Subordinated Loan.

Allocation of payments/pre-accelerated principal waterfall: On each quarterly payment date, the principal amounts received from the portfolio, unutilised amounts from the pre-funding reserve and amounts applied to clear PDL will be applied in the following simplified order of priority:

- 1. If needed, to replenish the First Loss Fund up to the Liquidity Amount;
- 2. Provided that the release from the Margin Reserve Fund and the First Loss Liquidity Excess Amount are not sufficient to cover the senior expenses and interest shortfalls in items 1 to 10 of the revenue waterfall, to cover the potential shortfalls in items 1 to 3, and 5. However, in the event where the debit balance of the PDL exceeds the aggregate of (i) the outstanding Class D Notes and (ii) 50% of the outstanding Class B Notes,

principal receipts will not be available to cover any potential interest shortfall on Class B interest. Principal payments in sequential order:

- To redeem the Class A Notes until repaid in full;
- To redeem the Class B Notes until repaid in full:
- To redeem the Class D Notes until repaid in full.

Allocation of payments/PDL-like mechanism:

PDL is recorded when there is 1) realised losses 2) replenishment of the First Loss Fund up to the Liquidity Amount (as defined below) and 3) use of principal to cover potential interest shortfalls. A realised loss is defined as the difference between the outstanding amount of the loan and any proceeds after the foreclosure of a mortgage loans.

Performance	Performance Triggers					
Trigger	Conditions	Remedies/Cure				
Pre-funding	Moody's does not affirm that the purchase of the additional mortgage loans does not adversely affect the then current rating of the notes; or The top 20 borrowers make up more than $\pounds[30,000,000]$.	The additional mortgage loans will not be added to the pool. Any amount standing to the credit of the pre-funding reserve will be used as principal to pay down the notes on the first IPD.				
Reserve Fund Build-up	The arrears level (defined as the percentage of loans that are more than 60 days in arrears) exceeds [3.0]% or Cumulative losses exceed [2.0]%	If one of the conditions is met, the Reserve Fund will build up from [3.0]% to [4.0]% of the initial note balance.				
Stop Further Advance (FA)	The Reserve Fund is not at its required amount or Amount of FA is greater than [8.0]% of original pool balance Following the FA, the average LTV is more than 1% above the average LTV as determined on the second Principal Determination Date. 90 day arrears is greater than [2.0]% PDL greater than zero following any application of subordinated loan drawdown.	No further advance allowed.				

Reserve Fund: The Reserve Fund (First Loss Fund) will be fully funded at closing from the Subordinated Loan and non-amortising: $\pounds[10,500,000]$, i.e. [3.0]% of the initial note balance.

The reserve fund will be replenished before the interest payment on the Class D Notes.

If at any time, more than [3.0]% of the mortgages are more than 2 months in arrears (**Arrears Trigger**), or if cumulative losses are greater than [2.0]% (**Loss Trigger**), the Required Amount of the First Loss Fund will increase from [3.0]% to [4.0]% of the original notes' balance through the capture of excess spread and drawings on the Subordinated Loan, and will have to be maintained at that level thereafter.

Moody's gives benefit to the Loss trigger but not to the Arrears Trigger in its cashflow analysis.

Subject to certain conditions described hereinafter, [3.0]% of the outstanding balance of the Class A and Class B Notes

will only be available to pay senior fees and interest on such notes and as a result will not be available to cover losses.

Moody's considers that the reserve fund in this transaction is slightly weaker than other comparable UK RMBS transactions as it can also be used for liquidity purposes.

Margin Reserve Fund: the Margin Reserve Fund will be funded at closing from the Subordinated Loan to an amount equal to $\pounds[1,030,056]$, i.e. [0.29]% of the original notes' balance. It will be distributed as part of the revenue waterfall over the first sixteen interest payment dates. In the event where the teaser period interest of the prefunded loans to be included in the deal is lower than Libor + [3.15]%, the Margin Reserve Fund will be topped up by the difference between Libor + [3.15]% and the actual teaser rate.

Liquidity:

» **Principal to pay interest mechanism:** principal receipts under the mortgage loans are available to cover

potential interest shortfalls via item 2 of the principal waterfall.

- The Liquidity Reserve is a further source of liquidity: Subject to the conditions described below the Liquidity Amount (included as part of the First Loss Fund requirement) equals [3.0]% of the outstanding Class A and B Notes and will be used to cover any remaining potential interest shortfalls in items 1 to 3 and5 of the revenue waterfall after application of the Margin Reserve Fund and the First Loss Liquidity Excess Amount. In the event where the debit to the PDL exceeds the aggregate of (i) the outstanding Class D Notes and (ii) 50% of the outstanding Class B Notes, the Liquidity Amount will only equal [3.0]% of the outstanding Class A Notes and will not be available to cover any remaining potential shortfall on Class B interest.
- » Moody's considers that the first loss liquidity excess reserve fund in this transaction is slightly stronger than previous Paragon transactions as it is not dependent on an arrears trigger and so will always be available for liquidity purposes if funded.

Assets:

Asset transfer:

» True Sale by way of equitable assignment

Borrower concentration:

» As discussed in treatment of concerns on page 18 the top 20 borrowers account for [6.18]% of the balance of the provisional pool which could increase to [8.57]% of the final £[350] million pool.

Mitigant:

- » Moody's has conducted a borrower-by-borrower analysis of these loans and has concluded that the credit risk from the largest borrowers in the pool is in line with the pool as a whole. At [67.6]%, the weighted average LTV is lower than that of the overall pool, with 15 and 1 out the top 20 borrowers being self employed and retired, respectively.
- » Two out of these borrowers were last in arrears in 2006 and 2007, while none of the remaining 18 have been in arrears since 2001 or since date of origination if more recent.

Interest-Only Loans:

» There are [90.63]% interest-only in the provisional pool, including [29.89]% of loans which revert to repayment between October 2015 and February 2017. All loans with a mandatory switch to repayment are PM16 loans. The remainder ([60.74]%) of loans are interest-only for life but can be switched to repayment at Paragon's discretion subject to certain conditions and at 28 days notice. Moody's has applied the standard 25% interest-only MILAN penalty to all loans which are not repayment.

Interest rate mismatch:

- » Fixed-Floating mismatch: At closing, [24.47]% of the closing pool balance includes fixed rate mortgages, which will revert to three-month sterling LIBOR between October 2015 and April 2019. The notes pay three-month sterling LIBOR which leads to an interest rate mismatch in the transaction.
- » Base rate mismatch: Upon reversion, [47.42]% of the provisional pool balance will be exposed to the risk of variance between Paragon's standard variable rate and three-month sterling LIBOR payable on the notes. In addition the LIBOR-linked assets reset date differs from that of the Note LIBOR, then upon reversion [51.72]% of the provisional pool balance will be exposed to timing mismatch. The remaining [0.86]% portion of the pool will be exposed to the risk of variance between the Bank of England base rate and three-month sterling LIBOR payable on the notes.

Mitigant:

- » To mitigate the fixed-floating rate mismatch, the structure benefits from a series of interest rate swaps provided by Lloyds Bank plc (A1/P-1) and which mature in April 2019 once all fixed rate loans have rolled off. If additional fixed-rate PML loans are acquired in the prefunding period before [31 October 2014] an additional swap will be provided by Macquarie Bank Limited (A2/P-1) or Lloyds Bank plc to cover such loans.
- » Under the swap agreements:
 - During the term of the fixed rate loans, the issuer will pay a weighted average fixed swap rate of at least [1.13]%.
 - The swap counterparties will pay three-month sterling Libor.
 - Based on the provisional pool, the notional will be fixed until July 2014 and then decreases until March 2019 - in accordance with an amortization schedule, meaning that it will potentially deviate from the outstanding fixed-rate loan balance over time should prepayments or defaults occur before April 2019.
 - This deviation risk is however limited by the fact that fixed-rate mortgages currently face a 5% early repayment penalty until April 2019.

- The swap documents are expected to be broadly in line with <u>Moody's Approach to Assessing Swap</u> <u>Counterparties in Structured Finance Cash Flow</u> <u>Transactions</u> published in November 2013. However, the replacement trigger for the swaps provided by Lloyds Bank plc will be set at Baa1, which is lower than the A3/P-2 level typically seen in UK RMBS transactions. Nevertheless, given the current rating of swap counterparty the lower replacement trigger does not have a negative impact on the ratings of the notes.
- The transaction is unhedged with respect to Libor-» linked, SVR and BBR loans. As in previous Paragon transactions, the transaction benefits from a Minimum Margin Rate ("MMR") which provides some guarantee as to the amount of excess spread that will be available. Under the MMR, the servicer will have to set the rate on the variable rate mortgages in the pool or alternatively enhance the margins through drawings on the Subordinated Loan so as to ensure that the weighted average interest of the pool plus income from early redemptions and any other income received by the issuer is at least [4.0]% over the Libor rate applicable to the note prior to the call option date and [4.5]% after the call option date. However the benefit of this MMR mechanism is limited since the proportion of SVR-linked loans post-reversion in the provisional pool will be less than 50% and using the Subordinated Loan is the only option to cover any shortfall. As a result Moody's has only given partial benefit to the MMR mechanism. Moody's has also taken the absence of basis swap into account in the stressed margin vector used in the cashflow modelling (see the "Treatment of concerns" section below for further details).

Cash Commingling: Payments under the loans are paid under a direct debit scheme into two separate collection accounts: one held with Barclays Bank plc (A2/P-1) in respect of the PML mortgages ([98.44]% of the provisional pool) and the other with Natwest (Baa1/P-2) in respect of the Idem mortgages; in both cases in the name of the relevant Seller.

Mitigant:

» There is a declaration of trust over both collection accounts in favour of the Issuer.

- » Payments made by borrowers to each collection account are transferred daily to the issuer account in the name of the SPV held by Barclays Bank plc (A2 / P-1).
- » The replacement trigger placed on both collection account banks is Baa3.
- » To account for the lower level of replacement trigger, Moody's has modelled 1 month of commingling losses using a default probability commensurate with an A2 rating.

Loan substitution: No substitutions are allowed.

Loan conversion: No loan conversions are allowed.

Further Advances: The Seller can grant further advances to the loans already in the pool, which may give rise to liquidity concern for the pool. The further advance reserve will be fully funded at closing out of the $\pounds[65]$ million prefunding reserve in an amount equal to $\pounds[3.0]$ million, with the negative drag being covered by the Margin Reserve Fund up to the call option date in August 2018. In addition, any funds in the further advance reserve not used by such date or earlier, as determined by the servicer, will be released and used to repay Class A Notes.

Mitigant: The key eligibility criteria for further advances are as follows:

- » The Lending guidelines are satisfied.
- » The various triggers in the "Performance Triggers" section continue to be met.
- » The same hedging arrangement must be in place as for the closing pool.

Moody's considers that the triggers and criteria for adding further advances in the Paragon Mortgages (No. 20) Plc pool are in line with the criteria seen in other UK buy-to-let RMBS transactions.

Moody's has increased the MILAN CE number by [0.15]% to take into account the risk associated with the LTV in the portfolio increasing to the higher weighted average LTV limit ([72.0]%).

Originator Profile, Servicer Profile and Operating Risks

Date of Operations Review:	4 February 2014
Originator Background: Parag	in and the second se
Rating:	» Not rated
Financial Institution Group Outlook for Sector:	» Negative
Ownership Structure:	» PLC
Asset Size:	» £10 billion assets under management
% of Total Book Securitised:	» 82% excluding warehouse
Transaction as % of Total Book:	» 3%
% of Transaction Retained:	» Class D Notes held by Paragon at close

Originator Assessment	Main Strengths (+) and Challenges(-)
Overall Assessment:	Average
Originator Ability	
Sales & Marketing Practices	+ Separate sales and underwriting function
	+ 1-2-1 meetings with professional landlords
	- Origination channels: 90% brokers vs. 10% packagers with lower broker delivery as the infrastructure seems to
	make it too easy for brokers to send non-eligible clients
Underwriting Policies & Procedures	+ Depending on the complexity of the file underwriters spend between 1.3/3.7 hours and have a high level of
	experience – (64% have more than 10 years experience).
	+ No exceptions allowed.
	+ No CCJ and no self-certification
	 Income data is collected yet is not relied upon in the affordability calculation
Property Valuation Policies &	+/- Full internal valuation performed by internal qualified surveyors. Expertise on rentability of property is needed.
Procedures	+ Extensive report produced with pictures, comparables and rentability assessment.
Closing Policies & Procedures	All checks are performed through notary with all documents being imaged
Credit Risk Management	Specific product though moving more to more risky non professional landlords
	Independent risk management team with separate reporting lines.
Originator Stability	
Quality Control & Audit	 Independent team with 4 people in their team. Small centralised team that can do the checks on underwriters locally.
Management Strength & Staff	+ Average experience of underwriter's manager is 12 years
Quality	+ 64% of underwriters have more than 10 years experience
	 Training involves "buddy" principle with 4 eyes review
	20% turnover rate
Technology	Internally built system
	Timely information received upon request
	Documents are scanned and are available in the head office.

Servicer Background:

Rating:	»	Not rated
Total Number of Mortgages Serviced:	»	61,000
Number of Staff:	»	141

Servicer Assessment:	Main Strengths (+) and Challenges (-)						
Overall Assessment:	Average						
Servicer Ability							
Loan Administration	+ All loan administration functions performed centrally						
Early Arrears Management	 Early warning signs used such as cancelled direct debits and through monthly external credit checks for all loans. 						
	+ Proactive and early contacting of the borrowers.						
Loss Mitigation and Asset	+ Few repossessions and low losses						
Management	- Active receiver of rent strategy to mitigate losses						

Servicer Assessment:	Main Strengths (+) and Challenges (-)						
Servicer Stability							
Management Strength & Staff Quality	+ Very experienced staff + Low turnover						
IT & Reporting	 + Improvements in the IT system + Frequent back up testing. 						
Quality control & Audit	 Overall robust quality control framework Daily audits to examine the adequacy between issues encountered by borrowers and action taken by collectors Not all phone calls recorded 						
Strength of Back-up Servicer Arrangement:	» Warm						

Back-up Servicer Background: Homeloan Management Limited

Rating:	Not rated
Type of back-up:	Warm
Receivable Administration:	
Method of Payment of borrowers in the pool:	Direct debit for all completions
% of Obligors with Account at Originator:	None
Distribution of Payment Dates:	Payments are on the last working day of the month.

Cash Manager Background: Paragon

Rating:	Not rated
Main Responsibilities:	Preparation of investor report
	Obligation to make payments according to waterfall
Calculation Timeline:	Calculation date: last business day of January, April, July and October
	IPD: 15 th of February, 15 th of May, 15 th of August and 15 th of November (if not a business day, then the next succeeding business day)
	End of grace period: 7 days in respect of principal and 15 days in respect of interest

Back-up Cash Manager Background: Homeloan Management Limited

Back-up Cash Manager and Its Rating:	Homeloan Management Limited (Not rated), owned by Skipton Building Society (Ba1 / NP).
Main Responsibilities of Back-up Cash Manager:	Calculation date: last business day of January, April, July and October IPD: 15th day of February, May, August and November
	Note Interest Determination Date: 1st day of each interest period (which runs between two IPDs)

Originator/Servicer/Cash Manager Related Triggers

Key Servicer Termination Events:	Insolvency, payment default, non-performance
Appointment of Back-up Servicer	Appointed at closing
Upon:	
Key Cash Manager Termination	Insolvency, payment default, non-performance.
Events:	
Appointment of Back-up Cash	Appointed at closing
Manager Upon:	
Notification of Obligors of True	Termination of MAAL as administrator or service of an enforcement notice.
Sale	
Conversion to Daily Sweep (if	Ongoing daily sweep
original sweep is not daily)	
Notification of Redirection of	None
Payments to SPV's Account	
Accumulation of Set Off Reserve	Not applicable
Accumulation of Liquidity Reserve	Not applicable
· · ·	

Collateral Description (Provisional pool as of 31/05/2014)

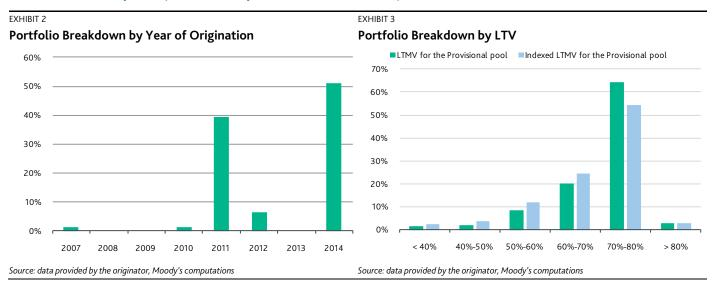
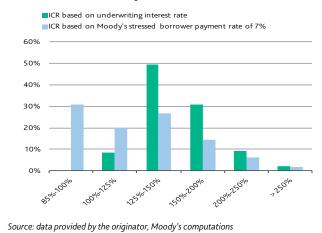


EXHIBIT 5

EXHIBIT 4

Portfolio Breakdown by ICR

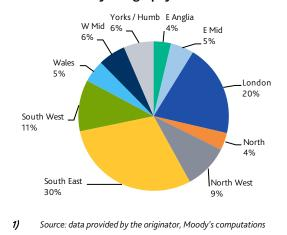


Product Description: The assets backing the notes are firstranking prime mortgage loans originated by Paragon Mortgages (2010) Limited ("PML") and acquired by Idem Capital Securities Limited ("Idem"). All loans in the pool are secured on residential properties located in the UK.

Eligibility Criteria: The key eligibility criteria are as follows:

- Each loan constitutes a valid and binding obligation of the borrower, and is a first legal charge over the property;
- The properties are located in England and Wales and do not have agricultural restrictions and are not construction loans;
- » The maximum initial mortgage term is 30 years and the minimum term is 5 years;
- » The final maturity date is not later than 31 October 2039;

Portfolio Breakdown by Geography



- » Prior to making an initial mortgage loan, a valuation is made either by a valuation by the Seller's valuer or a valuer appointed on the Seller's behalf. Further advances may be made using indexed valuations;
- » No loans will be included in the portfolio where total lending to the borrower by Paragon is greater than £5,000,000;
- » All borrowers were at least 18 years old at the origination date of the mortgage; and
- » Rental value is at least 125% of the reference rate multiplied by the loan balance, and at least 130% in the case of professional landlords. The first monthly payment due has been paid by the borrower.

Special Situations:

» The portfolio consists of loans categorised by the Seller as being Buy-to-Let Loans.

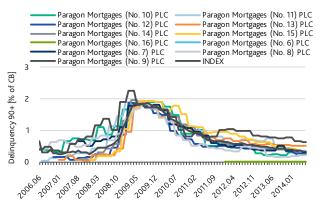
Credit Analysis

Precedent Transactions' Performance:

» The performance of the originator's precedent transactions in this sector are within Moody's expectations.

EXHIBIT 6

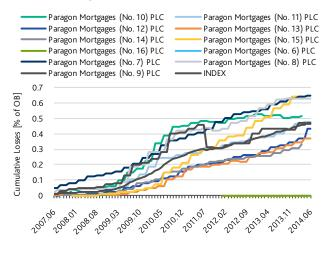
90+ Days Arrears for Paragon transactions



Source: Moody's Investors Service, Moody's Performance Data Service, periodic investor/servicer report

EXHIBIT 7

Losses for Paragon transactions



Source: Moody's Investors Service, Moody's Performance Data Service, periodic investor/servicer reports

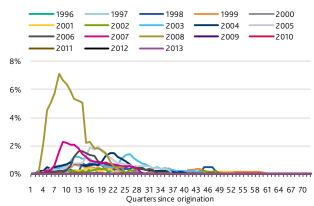
Data Quantity and Content:

- » Moody's has received loan by loan data on 1,235 loans which were repossessed from 2003 through 2013.
- » In addition, Moody's has received meaningful information about 90+ Days arrears and loss vintage data split by quarter since 1996, along with roll rates between arrears buckets for the period running from 2007 to 2013.
- » In Moody's view, the quantity and quality of data received is appropriate compared to transactions which have achieved high investment grade ratings in this sector.

» Whole book vintage data was not available going back to the last recession.

EXHIBIT 8

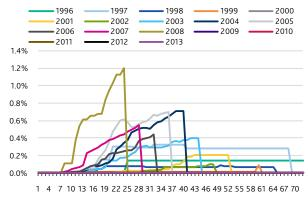
Vintage arrears data from Paragon's book



N.B: please note that the curve for the 2008 vintage arrears is not representative given that the sample size was very small in 2008 due to the warehouse closing in February that year. *Source: data provided by the originator*



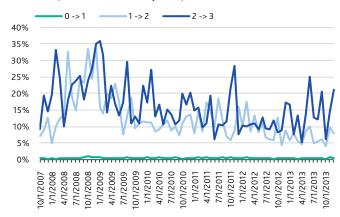
Vintage losses data



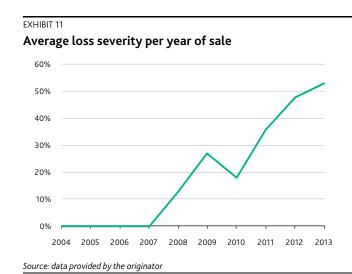
Source: data provided by the originator

EXHIBIT 10

Roll rates (in months delinquent)



Source: data provided by the originator



PM16 loans:

- » The final pool is expected to comprise [32.4]% loans originated by PML and currently held by the PM16 RMBS securitisation that closed in November 2011. Those loans are expected to be bought back by PML from PM16 and subsequently sold to the issuer on or around the closing date.
- » The PM16 transaction has shown better than average historical performance to date. Since closing, none of the loans in the pool have been more than 90 days in arrears while the 30+ and 60+ arrears have remained below 0.10%.

Assumptions and definitions: Other values within a range of the notional amount listed below may result in achieving the same ratings.

Spread compression / margin	Moody's has haircut the yield by				
analysis	around [30]bps across all periods to				
-	account for higher yield loans				
	prepaying or defaulting first. Moody's				
	has also further haircut the yield due				
	to the absence of basis swap.				
Stressed Fees	0.30% p.a. + £50,000 fixed fees				
Definitions					
WA asset margin at closing	[3.77]% margin post swap at closing				
	taking into account the discount				
	margin reserve.				
	[24.47]% loans covered by fixed swap				
	[30.15]% 3 month Libor loans				
	unhedged				
	[44.51]% SVR loans unhedged				
	[0.86]% BBR loans unhedged				
WA asset margin after reset	[51.72%] loans revert to 3 month				
	Libor.				
	[47.72]% loans revert to SVR				
	[0.86]% loans are linked to BBR for life				
Asset reset date	Fixed loans reset between October				
	2015 and April 2019				
Liabilities reset date	Not applicable, although there is an				
	optional call in August 2018				

Interest on cash	Average rate for investment is currently [0.41]%.
Actual Fees	0.15% p.a. + £8,000 fixed fees paid senior, a further 0.15% of servicing fee is paid junior in the waterfall.
PDL Definition	The Principal Deficiency Ledger records any losses on the assets and the application of any principal to meet any potential interest shortfalls.

Expected Loss:

The expected loss of [1.25]% for this transaction (based on the expected £[350] million pool including £[65] million pre-funding and £[113.5] million PM16 mortgage loans) was obtained by benchmarking it with other securitisations of buy-to-let mortgages originated by UK mortgage originators and taking into account the buy-to-let nature of the mortgages, the experience of Paragon in the buy-to-let sector and the good historical performance of the PM16 mortgage loans expected to comprise the final pool. In particular, Moody's assumed that the top 20 borrowers would not comprise more than [8.57]% of the expected final £[350] million pool.

Modelling Approach:

Loss Distribution: The first step in the analysis is to determine a loss distribution of the pool of mortgages to be securitised. Due to the large number of loans and supporting historical data, Moody's uses a continuous distribution to approximate the loss distribution: the lognormal distribution.

In order to determine the shape of the curve, two parameters are needed: the expected loss and the volatility around this expected loss. These parameters are derived from two important sources: historical loss data and the loan-by-loan model.

Moody's uses performance data provided by the originator in addition to other relevant data in order to extrapolate expected losses for the loan pool. Examples of data include market and sector wide performance data, the performance of other securitisations, and other originators' data.

To obtain the volatility under "stressed" scenarios, Moody's takes into account historical data. However observed historical volatility may not be significant (given insufficient data points, or incomplete data), and in addition may not be representative for the future as it is based on the previous economic environments experienced.

Consequently, Moody's determines a number representing the enhancement that would be required for a pool of mortgages to obtain a rating consistent with Aaa under highly stressed conditions. This enhancement number (the "MILAN CE" number) is produced by using a loan-by-loan model, which looks at each loan in the pool individually and based on its individual characteristics such as LTV or other identified drivers of risk, will produce a benchmark CE number. This assumes stressed recovery rates (through house price decline), time to recovery, interest rates and costs to foreclosure. The weighted-average benchmark CE number will then be adjusted according to positive and negative characteristics of each loan or of the pool as a whole to produce the MILAN CE number.

Modelling assumption: The MILAN CE number and the expected loss number form the basis of Rating Committee discussions and are used to derive the lognormal distribution of the pool losses.

The standard deviation of the distribution is found by setting the expected loss of the area of the lognormal distribution beyond the MILAN CE equal to the expected loss that is consistent with the idealised expected loss of a Aaa tranche.

Tranching of the Notes: Once the loss distribution of the pool under consideration has been computed, a cash flow model is used to assess the impact of structural features of the transaction. It calculates the average lives and the losses experienced by the notes for every loss scenario for the portfolio. Based on these numbers, the expected loss and the weighted-average lives for the notes are calculated as weighted averages based on the probabilities of the respective scenarios. The expected loss on each tranche together with the notes' weighted-average life determines the rating, which is consistent with Moody's target losses for each rating category.

The rating of the notes is therefore based on an analysis of:

- » The characteristics of the mortgage pool backing the notes
- » The relative roll-rate levels and arrears in this type of lending compared to conventional lending
- » Sector-wide and originator specific performance data
- » Protection provided by credit enhancement and liquidity support against defaults and arrears in the mortgage pool
- » The roles of the swap and hedging provider
- » The legal and structural integrity of the issue

Treatment of Concerns:

Operational Risk – servicing and cash management:

Paragon is not rated and is the originator, servicer and cash bond manager in the transaction. In mitigation, the deal is in line with Moody's guidelines on operational risk as there is a warm back-up servicer, a back-up servicer facilitator and a warm back-up cash bond manager in place at closing. It should be noted however that Homeloan Management Limited, who acts as both back-up servicer and back-up cash bond manager, have the right to resign from their functions upon giving written notice. The resignation would become effective on the earlier of (i) 6 months following notification provided that a substitute back-up servicer and back-up cash manager has been found and (ii) 12 months following the notification. In the latter case, if no replacement was found, the transaction would be left without any back-up servicer, therefore causing the deal to be no longer in line with Moody's operational risk guidelines. Ultimately, this could lead to a multi-notch downgrade of the rating of the notes, although this is a remote scenario given the presence of a back-up servicer facilitator. Moody's believes that the role of facilitator to find a suitable third party during this 12 month period, and the additional liquidity available from the Reserve Fund mitigate this risk.

If PML as servicer fails to provide the calculation report for the cash management within three business days of the determination date (which falls 15 days prior to the IPD) then the substitute administrator must immediately assume the performance of the calculation and payment services.

The back-up servicer facilitator would assist the issuer in appointing a replacement cash bond manager to perform the cash bond administration services if the substitute cash bond manager fails to assume the performance of the calculation and payment services within five business days of the servicer failing to deliver a servicer report.

The back-up servicer has undertaken a mapping exercise such that the back-up servicing arrangement was classified as warm from close.

In the event that the back-up servicer either becomes the primary servicer or is no longer able to fulfil the role of back up servicer, the back-up servicer facilitator is responsible for finding a replacement back-up servicer.

To mitigate against the increased operational risk there is slightly more than five months of liquidity available to pay the senior fees and debt servicing costs on the rated notes assuming Libor of 5.7%. Due to the presence of netting within the fixed – floating swap agreement there will be cash available to pay the issuer's side of the swap agreements in line with the rating assigned.

To ensure continuity of payments both the terms and conditions of the notes and the swap documents contain estimation language whereby the cashflows will be estimated from the three most recent servicer reports should a current servicer report not be available.

However, should no servicing report be available and amounts in the principal and revenue waterfalls require to be estimated then it is possible that cash is will leak out of the transaction.

Prefunding:

The structure allows for additional loans to be added to the pool between the closing date and on or before [31 October 2014]. Prefunding in the deal may equal up to [18.6]% of the principal amount of the notes to be issued. The risk of increased borrower concentration is mitigated by the condition that the top 20 borrower concentration shall be limited to £[30] million, i.e. [8.57]% of the final pool of around £[350] million. Additionally, the purchase by the issuer of such pre-funded loans is conditional upon Moody's delivering a rating agency confirmation.

Borrower concentration:

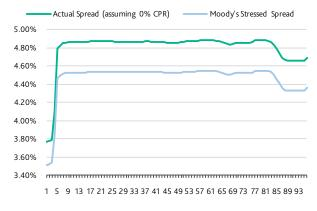
- » It is expected that there will be around [2,000] borrowers in the final pool of around £[350] million. Most of the borrowers are professional property investors with loans originated in a narrow timeframe and so during a housing market downturn Moody's expects the payment performance of different borrowers to be strongly correlated.
- » Moody's has factored this into the MILAN analysis with the MILAN CE number of [12]% including an [1.25]% adjustment for borrower concentration as per Moody's standard MILAN methodology.

Absence of basis swap:

At closing, respectively [30.15]% and [44.51]% of the pool are Libor-linked or SVR loans; with those proportions increasing to [51.72]% and [47.42]% after around 5 years. Post-reversion, around [95]% of Liborlinked loans are expected to pay a margin over three month Libor of at least [4.5]%. Similarly, the SVRlinked loans are expected to pay at least [5.1]%. This, combined with the relatively low note coupons, means that the transaction benefits from significant excess spread. The transaction is however exposed to the risk of higher yield loans prepaying first, thereby leading to spread compression over time. To account for this risk Moody's has haircut the asset yield by around [30] bps across all periods. Moody's has reduced the asset yield further to account for the absence of basis swap. See Chart 12 below for how Moody's has stressed the margin over time.

EXHIBIT 12

Actual spread versus Moody's stressed spread



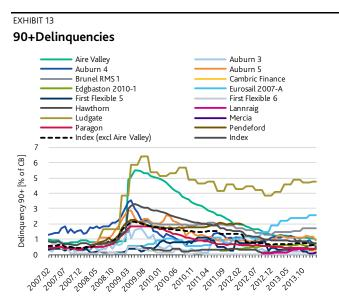
Source: Moody's Investors Service

Eligible Investments:

- » Barclays Bank plc as account bank would only be required to replace itself or find a guarantor at loss of A3, which is lower than the A2/P-1 level seen in typical UK RMBS transactions.
- This is however in line with Moody's eligible investment and bank guidelines taking into consideration the following factors: (i) the current rating of the account bank (A2/P-1), (ii) the proposed replacement trigger (A3), (iii) the degree of linkage between the eligible investments and the transaction and (iv) the minimum ratings placed on the eligible investments (P-1 or A2 in the case of monies invested for a period of more than 31 days).

Benchmark Analysis

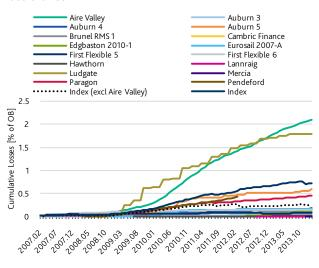
UK Buy-to-let sector Performance: In Moody's view, the historical performance of 90+ delinquencies and losses of Paragon transactions compares positively to other recent transactions in this sector. Please see below Moody's BTL index:



Source: Moody's Investors Service, Moody's Performance Data Service, periodic investor/servicer reports

EXHIBIT 14





Source: Moody's Investors Service, Moody's Performance Data Service, periodic investor/servicer reports

Benchmark Table*

Deal Name	Paragon Mortgages (No. 20) PLC	Paragon Mortgages (No. 19)PLC	Paragon Mortgages (No. 19)PLC	Paragon Mortgages (No. 16) PLC	Paragon Mortgages (No. 16) PLC	Paragon Mortgages (No. 16) PLC	Paragon Mortgages (No. 15) PLC	Paragon Mortgages (No. 14) PLC	Edgbaston RMBS 2010-1 PLC	Aire Valley 2008-1
	Provisional pool	Final pool including the FF4 loans and the prefunded assets	Provisional Pool	Final pool including the prefunded assets	Final Pool	Provisional Pool				
Closing date	[17 July] 2014	18 March 2014	18 March 2014	10 November 2011	10 November 2011	10 November 2011	Jul-07	Mar-07	Aug-10	Jul-08
Information from	Data provided by Paragon to Moody's	Data provided by Paragon to Moody's	Data provided by Paragon to Moody's	Data provided by Paragon to Moody's	Data provided by Paragon to Moody's	Provisional data provided by Paragon to Moody's	Data provided by Paragon to Moody's	Data provided by Paragon to Moody's	Data provided by BoS to Moody's	Data provided by B&B to Moody's
Originator	Paragon	Paragon and Mortgage Trust Limited	Paragon and Mortgage Trust Limited	Paragon	Paragon	Paragon	Paragon	Paragon	BoS (under the Birmingham Midshires brand)	Bradford & Bingley
Servicer	Paragon	Paragon and Mortgage Trust Services	Paragon and Mortgage Trust Services	Moorgate Asset Administration Ltd	Moorgate Asset Administration Ltd	Moorgate Asset Administration Ltd	Paragon Finance Plc	Paragon Finance Plc	BoS	Bradford & Bingley
MILAN CE	[12.0]%	12.0%	12.0%	20.5%	20.5%	20.5%	17.00%-17.40%	16.80%-17.20%	20%	17.3% (at closing)
Expected Loss	[1.25]%	1.25%	1.25%	3.0%	3.0%	3.0%	0.90%-1.10%	0.90%-1.10%	2.50%	1.2%(at closing)
Portfolio Stratifica	tion									
Avg. Current LTV	[70.25]%	70.62%	70.7%	70.03%	69.79%	69. 64%	79.34%	79.13%	73.40%	80.90%
% Current LTV > 70%	[67.32]%	72.07%	71.4%	65.6%	63.98%	63.24%	86.03%	86.47%	74.50%	Not disclosed
% Current LTV > 80%	[2.91]%	5.73%	7.4%	0.00%	0.00%	0.00%	64.93%	64.29%	17.40%	Not disclosed
% Current LTV > 90%	[0.0]%	0.36%	0.3%	0.00%	0.00%	0.00%	1.50%	3.15%	0.20%	Not disclosed
Avg. Current LTV indexed	[67.92]%	67.72%	66.9%	69.53%	69.56%	69.40 %	77.56%	78.43%	72.20%	68.80%
% Self Employed	[53.84]%	50.2%	49.6%	62.55%	62.91%	62.26%	59.31%	57.37%	No data	Not disclosed
% Self Certified	[0.00]%	0.00%	0.00%	0.00%	0.00%	0.00%	0.00%	0.00%	0.00%	22.50%

Benchmark Table*

Deal Name	Paragon Mortgages (No. 20) PLC	Paragon Mortgages (No. 19)PLC	Paragon Mortgages (No. 19)PLC	Paragon Mortgages (No. 16) PLC	Paragon Mortgages (No. 16) PLC	Paragon Mortgages (No. 16) PLC	Paragon Mortgages (No. 15) PLC	Paragon Mortgages (No. 14) PLC	Edgbaston RMBS 2010-1 PLC	Aire Valley 2008-1
% Non-owner Occupied (Includes: Partial Owner)	[100]%	97.9%	97.3%	100%	100%	100%	100%	100%	100%	76.60%
% IO without collateral	[90.8]% (including [29.89]% that reverts to repayment on or before [February 2017]	91.9%	91.6%	90.0% (including 51.5% that reverts to repayment in 5 years)	90.41% (including 51.25% that reverts to repayment in 5 years)	90.13% (including 50.1% that reverts to repayment in 5 years)	96.16%	95.48%	91.80%	72.10%
% Fixed interest	[24.47]%	27.2%	24.6%	34.2%	36.28%	36.04%	78.71%	68.99%	48.10%	78.00%
Max regional concentration	South East ([29.7]%)	South East (34.6%)	South East (34.1)%	South East (28.5%)	London (29.44%)	London (30.11%)	South East (27.55%)	South East	Southeast (25%)	London and Southeast (54.1%)
% CCJs	[0.00]%	0.00%	0.00%	0.00%	0.00%	0.00%	0.00%	0.00%	0.00%	4.50%
% IVA / Bankruptcy	[0.00]%	0.00%	0.00%	0.00%	0.00%	0.00%	0.00%	0.00%	0.00%	1.90%
% in arrears	[0.33]%	0.5%	0.7%	0.36%	0.46%	0.49%	1.11%	0.15%	0.48%	10.90%
Portfolio Data										
Current Balance	£[239,405,320]	£349,998,608	£274,929,976	£163,546,154	£128,530,047	£120,873,987	£812,445,390	£1,158,029,367	£3,879,203,050	£13,116,169,508
Average Borrower Exposure	£[173,231]	£150,926	£145,081	£203,415	£216,381	£217,009	161,360	189,754	£ 126,540	£126,062
Borrower top 20 (as % of pool bal)	[6.18]%	6.07%	7.1%	10.11%	12.89%	13.95%	3.29%	4.04%	0.77%	Not disclosed
WA interest rate	[4.68]%	3.75%	3.64%	4.85%	4.78%	4.70%	5.38%	5.22%	4.20%	Not disclosed
Stabilised margin*									2.60%	Not disclosed
Average seasoning in years	[1.46]	2.62	3.2	0.61	0.40	0.39	0.13	0.21	1.49	3.1
Average time to maturity in years	[18.69]	17.91	17.5	19.60	20.00	19.98	21.06	21.37	16.9	19
Maximum maturity date	May-2039	Mar-39	Jan-39	Feb-37	Oct-36	Oct-36	Jul-37	Jan-37	May-49	Not disclosed
Average House Price stress rate**	[29.64]%	30.64%	30.7%	48.7%	48.72%	48.72%	48.74%	48.73%	48.24%	Not disclosed
Average House Price change	[3.76]%	7.54%	9.8%	0.72%	0.34%	0.34%	-0.18%	-0.10%	1.69%	Not disclosed

Benchmark Table*

Deal Name	Paragon Mortgages (No. 20) PLC	Paragon Mortgages (No. 19)PLC	Paragon Mortgages (No. 19)PLC	Paragon Mortgages (No. 16) PLC	Paragon Mortgages (No. 16) PLC	Paragon Mortgages (No. 16) PLC	Paragon Mortgages (No. 15) PLC	Paragon Mortgages (No. 14) PLC	Edgbaston RMBS 2010-1 PLC	Aire Valley 2008-1
Structural Featur	es									
Notes Payment Frequency	Quarterly	Quarterly	Quarterly	Quarterly	Quarterly	Quarterly	Monthly for the A1 Notes and Quarterly for all other notes	Monthly for the A1 Notes and Quarterly for all other notes	Monthly	Quarterly
Replenishment periods	0	0	0	0	0	0	0	0	0	Ongoing
Total Aaa size	[91.14]%	89.5%	89.5%	80.4%	80.4%	80.4%	85%	85%	81.00%	87.50%
RF at Closing§	[3]%	3%	3%	3%	3%	3%	1.90%	1.90%	1.00%	3.56%
RF Fully Funded at Closing? [§]	Yes	Yes	Yes	Yes	Yes	Yes	Yes	Yes	Yes	No, build up to 3.76%
RF Floor [§]	N/A	N/A	N/A	N/A	N/A	N/A	N/A	N/A	N/A	N/A
Hedge in place	Fixed-floating swap	Fixed-floating swap	Fixed-floating swap	Fixed-floating swap	Fixed-floating swap	Fixed-floating swap	Yes	Yes	Yes	Yes
Swap rate or guaranteed XS (if applicable)	N/A	N/A	N/A	N/A	N/A	N/A	N/A	N/A	N/A	N/A
Principal to pay interest?	Yes	Yes	Yes	Yes	Yes	Yes	Yes	Yes	Yes	Yes

* As per Moody's calculation

* Margin after all loans reset.

 $\ast\ast$ As per Moody's MILAN methodology for Aaa scenario for a benchmark loan.

§ Of original note balance.

Parameter Sensitivities

Parameter Sensitivities provide a quantitative, modelindicated calculation of the number of notches that a Moody's-rated structured finance security may vary if certain input parameters used in the initial rating process differed. The analysis assumes that the deal has not aged. It is not intended to measure how the rating of the security might migrate over time, but rather, how the initial rating of the security might differ as certain key parameters vary. For more information on V Score and Parameter sensitivity methodology for RMBS, please refer to <u>"V Scores and Parameter Sensitivities in the Major EMEA RMBS Sectors"</u> published in April 2009.

Parameter sensitivities for this transaction were calculated in the following manner: Moody's assumed 16 loss distributions derived from the combinations of MILAN Credit Enhancement: 12.0% (base case), 14.4% (base x 1.2), 16.8% (base x 1.4) and 19.2% (base x 1.6) and expected loss: 1.25% (base case), 1.9% (base x 1.5), 2.5% (base x 2) and 3.75% (base x 3). The 1.25% / 12.0% scenario would represent the base case assumptions used in the initial rating process.

The tables below show the parameter sensitivities for this transaction with respect to all Moody's rated tranches.

Tranche A

		MILAN CE Output			
		12.0%	14.4%	16.8%	19.2%
Median Expected Loss	1.25%	Aaa*	Aaa(0)	Aaa(0)	Aaa(0)
	1.9%	Aaa(0)	Aaa(0)	Aaa(0)	Aaa(0)
	2.5%	Aaa(0)	Aaa(0)	Aaa(0)	Aa1(1)
	3.75%	Aaa(0)	Aaa(0)	Aaa(0)	Aa1(1)

TABLE 5* Tranche B

		MILAN CE Output			
		12.0%	14.4%	16.8%	19.2%
Median	1.25%	Aa1*	Aa1(0)	Aa1(0)	Aa1(0)
Expected Loss	1.9%	Aa1(0)	Aa1(0)	Aa1(0)	Aa1(0)
	2.5%	Aa1(0)	Aa1(0)	Aa1(0)	Aa2(1)
	3.75%	Aa1(0)	Aa1(0)	Aa2(1)	Aa2(1)

 Results under base case assumptions indicated by asterisk '*'. Change in modelindicated rating (# of notches) is noted in parentheses.

Worse case scenarios: At the time the rating was assigned, the model output indicated that Class A notes would still achieve a Aaa (sf) rating if the expected loss was as high as [1.9]%, MILAN CE increased to [19.2]% and all other factors were constant.

Monitoring

Moody's will monitor the transaction on an ongoing basis to ensure that it continues to perform in the manner expected, including checking all supporting ratings and reviewing periodic servicing reports. Any subsequent changes in the rating will be publicly announced and disseminated through Moody's Client Service Desk.

Originator Linkage: Paragon acts as originator, seller and cash manager. However it is in line with Moody's recently published criteria on operational risk which delinks the transaction from Paragon's credit risk.

Significant Influences: In addition to the counterparty issues noted, further deterioration in the housing market beyond that modelled may have an impact on the subject transaction's ratings.

Counterparty Rating Triggers	Condition	Remedies
Lloyds Bank plc as swap counterparty	Loss of A3 Loss of Baa1	Post collateral Replace/Guarantor
Macquarie Bank Limited as swap counterparty	Loss of A3 Loss of A3	Post collateral Replace/Guarantor
Issuer Account Bank	Loss of A3**	Replace
Collection Account Banks	Loss of Baa3**	Replace
Other		

Other

 See Approach to <u>Assessing Swap Counterparties in Structured Finance Cash Flow</u> <u>Transactions</u>, published in November 2013.

** See <u>The Temporary Use of Cash in Structured Finance Transactions: Eligible</u> <u>Investment and Bank Guidelines</u>, published in March 2013.

Loan repurchase following breach of representations and warranties (R&W):

» If material breaches of R&W have not been remedied within 28 days of being notified by the Issuer of such breaches, the Seller shall repurchase the loan from the Issuer.

Monitoring Report:

Data Quality:

- » Investor report format is currently being finalised.
- » The report is in line with previous Paragon deals and is in line with other transactions in the sector.
- » Undertaking to periodically provide Moody's with updated pool cut once a quarter.
- » Loan modifications for arrears management is not reported separately.
- » Further advances are reported in the investor reports.

Data Availability:

- » Report provided by: Paragon Mortgage (2010) Limited
- » The timeline for investor report is provided in the transaction documentation, The priority of payment section is published on the IPD.
- » The investor report is expected to be completed no later than 30 days following the end of the relevant collection period.
- » The frequency of the publication of the investor report is quarterly and the frequency of the IPD is quarterly.
- » Investor reports are publicly available on a website.

Representations and Warranties

The Rule 17g-7 Report of Representations and Warranties is hereby incorporated by reference and can be found at <u>http://www.moodys.com/viewresearchdoc.aspx?docid=PBS_SF371466</u>.

Moody's Related Research

For a more detailed explanation of Moody's approach to this type of transaction as well as similar transactions please refer to the following reports:

Methodologies Used:

- » Moody's Approach to Rating RMBS Using the MILAN Framework, March 2014 (SF360375)
- » Approach to Assessing Swap Counterparties in Structured Finance Cash Flow Transactions, November 2013 (SF344857)
- » <u>Moody's Approach to Assessing Set-off Risk for EMEA Securitisation and Covered Bonds Transactions, October 2013</u> (SF343033)
- » Global Structured Finance Operational Risk Guidelines, June 2013 (SF328657)
- » Moody's Enhanced Approach to Originator Assessments in RMBS Transactions, May 2013 (SF153718)
- » <u>The Temporary Use of Cash in Structured Finance Transactions: Eligible Investment and Bank Guidelines, March 2013</u> (SF316982)

Originator Research:

» Outlook for UK Mortgage Lenders - Key Credit Themes in 2010 and Beyond, July 2010 (124977)

Special Reports:

- » <u>A Framework for Stressing House Prices in RMBS Transactions in EMEA, May 2013 (SF283577)</u>
- » 2014 Outlook European ABS and RMBS, December 2013 (SF347699)
- » <u>UK RMBS Unaffected by Self-Employed Borrowers' Exposure to UK Economic Weakness, May 2013 (SF329681)</u>
- » <u>UK Mortgages: Performance Will Continue to Improve in 2013, January 2013 (SF308124)</u>
- » New FSA MMR rules will benefit UK prime RMBS in long term, November 2012 (SF305091)
- » <u>Paragon Transactions' Potential Exposure to Pensions Liabilities Cannot be Excluded from Rating Analysis, March 2012</u> (SF280676)
- » Reduced Use of Receiver of Rent Is Credit Positive for UK Buy-To-Let RMBS, March 2012 (SF279823)
- » What Drives Severity of Losses on UK Mortgages, April 2010 (SF192584)
- » Performance of UK Residential Mortgages Originated in 1985 2003, March 2006 (SF65684)

Others:

- » Moody's take multiple actions on Paragon Mortgages (No. 9), (No. 11), (No. 12) PLC, May 2014
- » Moody's confirms ratings in 8 Paragon transactions on restructuring, February 2013
- » UK Buy-To-Let RMBS Indices, February 2014 (SF366514)
- » Credit Insight, June 2014 (SF369978)

To access any of these reports, click on the entry above. Note that these references are current as of the date of publication of this report and that more recent reports may be available. All research may not be available to all clients.

Appendix 1: Summary of Originator's Underwriting Policies and Procedures

Originator Ability	At closing
Sales and Marketing Practices	
Origination channels:	90% brokers, 10% direct customer enquiries
Role of the intermediaries/brokers:	The intermediary acts as the applicants adviser and submits application information only. Any validation is carried out by Paragon.
Frequency of intermediaries/brokers monitoring:	Brokers are subject to initial due diligence and monitoring of performance is ongoing.
Compensation/ incentive structure of sales team (brokers/intermediaries and branches):	Intermediaries are paid a procuration fee for introducing an application typically between 0.5% and 0.75% of the loan on completion. Paragon regional managers are compensated with a mix of basic salary and bonus. The bonus will typically equate to 25% of basic salary.
Separation and independence of sales and approval function:	Sales and underwriting operate independently and report through separate directors. Sales have no mandate.
Underwriting Policies and Procedures	
% of loans automatically underwritten (i.e. without manual approval):	0% - All loans are written based upon manual approval. The system based underwriting system is designed to filter applications and assist the underwriter, not replace them.
% of loans manually underwritten:	100%
Back-testing of automatic underwriting/internal score (if applicable):	Both manual and credit score assisted processes are reviewed on an ongoing basis and credit reports produced monthly to the Group Credit Committee.
Average experience in underwriting or tenure with company:	14% 0-5 years , 21% 5-10 and 64% with 10+ years experience
Ratio of loans underwritten per FTE[1] per day:	Within a range 2-4.7 (depending on complexity)/day
Criteria for compensation of underwriters:	Underwriters are compensated on basic salary only (no performance related bonus) and also participate in a Group wider profit related pay scheme which pays an annual sum based on a distribution of 1% of the Group's gross profit. The average over the last 5 years per employee was \pounds 1.4k
Approval rate:	The approval rate is circa 40%
Mandate/lending authority for first level underwriter/personnel:	£100k 75%LTV - is the lowest level mandate authority.
Percentage of exceptions to underwriting policies:	There are no exceptions to underwriting policy
Process and tools for the borrower identity check:	The solicitor acting for Paragon is required to complete identity checks in line with UK anti-money laundering regulation. In addition - data supplied by the credit reference agencies is used to check for M/L compliance.
Fraud prevention tools and % of applicants checked for fraud:	100% All cases are checked against Sira & Cifas databases.
Source of credit history checks:	Equifax and Credit safe are used as suppliers of consumer and commercial credit data within the underwriting process. All personal applicants and all corporate applicants are searched using these systems.
Credit history requirements:	No material adverse credit
Use of external credit bureau scores:	Personal Applicant -Equifax - Risk Navigator score - 320. Corporate applicants - Credit Safe - 30
Use of internal credit scores:	None
Methods used to assess borrowers' repayment capabilities:	All mortgages are BTL. A minimum interest coverage ratio is used to assess affordability. The monthly rental payment at inception should be no less than 125% of the mortgage payment for single self-contained units, and 130% for HMOs/multi-unit blocks.
Income taken into account in affordability calculations:	Other income information is collected and may be validated in the underwriting process but is not relied upon in the affordability assessment
Other borrower's exposures (i.e. other debts) t taken into account in affordability calculations:	Information on other debts and liabilities is collected and recorded and may be taken into account but the affordability assessment is driven by the property information.
Is interest rate stressed to calculate affordability?	The interest rate is stressed at the greater of the product rate and 5% for single self- contained units, and the greater of the product rate and 7% for HMOs/multi-unit blocks.
Is amortisation modified to calculate affordability for I/O/balloon loans?	No
Method used for income verification	Rental income is assessed by the Group's surveyor
Criteria for non income verified and %:	Not applicable
Maximum age at maturity & assessment of income for pensioners:	Not applicable
Maximum loan size:	£5m (in aggregate)
Valuation types used for purchase & LTV limits:	Full physical inspection 80%
Valuation types used for remortgage & LTV limits:	Full physical inspection 80%
Valuation types used for further advances & LTV limits:	Full physical inspection 80%
Valuation types & procedure for construction loans & LTV limits:	Not applicable
Valuation types & procedure for new built properties & LTV	Full physical inspection 80%

Originator Ability	At closing		
LTV limit for first-time-buyers/Buy-to-let/other (please specify and delete non relevant criteria):	Maximum loan to value 80%, please see full product information and lending criteria on the Paragon website.		
Collateral Valuation Policies and Procedures	v		
Value in the LTV calculation for underwriting purpose:	Lower of the purchase price or valuation		
Value in the LTV recorded in database system if different than above	Lower of the purchase price and valuation (separately the purchase price)		
Type, qualification and appointment of valuers:	Internal Surveyors Team (all RICS qualified 15yrs post qualified experience). Where necessary Paragon will instruct a panel surveyor (all RICS qualified) but these will be subject to a 100% audit by the internal surveyors function.		
Monitoring of quality of valuers:	All valuations subject to a regular random audit conducted by senior audit surveyor.		
Closing Policies and Procedures			
Quality check before releasing funds:	Letter/phone calls to confirm borrower information, validation that insurance is in place, check with notary, etc.		
Entity responsible for the deed registration & time needed:	The solicitor acting for Paragon will register the charge in accordance with Paragon's instructions to solicitors		
Data quality check (check that system and paper file match):	100%, via Image system		
Credit Risk Management			
Credit risk team employees and experience:	Credit risk team runs with two senior, experienced staff and 5 analysts. Director of team has 27 years with Paragon, Head of Dept has 11 years with Paragon (23 years in total in credit risk industry).		
Reporting line of Chief Risk Officer :	Finance Director		
Ability to track loan performance by specific loan characteristics?:	Yes, performance can be tracked by any characteristic recorded on Paragon system. E.g. originator, valuer, solicitor, loan size, score etc.		
* FTE: Full Time Equivalent			
Originator Stability:	At closing		
Quality Controls and Audits			
Responsibility of quality assurance:	Independent team (part of team of 4)under the control of a team leader (separate to the underwriting area)		
Number of files per month being monitored:	100% audit post offer and post completion with findings passed back to underwriting team leader on a monthly basis.		
Recording of quality assurance findings and analysis of causes:	Yes and Yes		
Frequency of operational audits for the underwriting processes:	Annually		
Management Strength and Staff Quality	200/		
Average turnover of underwriters:	20%		
Training of new hires and existing staff:	Buddy principle - mixing training with 4 eye review (finally hierarchical mandate approval process). Then ongoing review for quality.		
Technology			
Main software used:	ARIES is the core component of the Paragon First Mortgage systems that support all phases of flexible, repayment, endowment, rest or interest only mortgage operations, from initial application processing through servicing, accounting and collections. There are interfaces to the general ledger accounting System 21 and to various administrative systems used by finance and treasury operations. The software schedule is operated through ROBOT. A monthly process known as the collection run calculates the monthly interest owed by the customer, generates insurance premiums and creates an extract file of customer payments to be submitted to BACS. Overnight, weekly and monthly process produces reports and statistical information on redemptions, mortgage arrears and insurance premiums.		
Tools/infrastructure available:	See below.		
Back-up server synchronisation and distance from main server:	Paragon uses two IBM iSeries (formerly known as AS/400) computers to operate all its product application, account administration and general ledger systems. The iSeries used for front line production is known as LEOPARD and is a RISC processor series 550 with 24Gb memory and 1.8Tb RAID disk. This server is located in the primary computer room in St Catherines Court (3.4 miles from the administration operations campus).		
Frequency of disaster recovery plan test:	Tests are carried out on a monthly basis with a full test of the BCP taking place annually. A full exercise schedule is signed off annually by the BC Working Group.		
Securitisation related			
%age of book securitised	As at December 2013, the securitised assets, as a percentage of the buy to let assets, was approximately 82%.		
Previous experience with buy backs from securitisations	There have been no repurchases this year. Historically, there has been one repurchase where the solicitor failed to register Paragon's charge.		

Appendix 2: Summary of Servicer's Collection Procedures

Servicer Ability	At closing
Loan Administration	
Entities involved in loan administration:	None
Abandonment rate (% call not answered within 20 seconds):	<3%
Early Arrears Management	
Entities involved in early stage arrears:	Internal Collections team
Hours & days of operation:	Mon to Fri 8am to 8pm. Sat 8am to 5pm
Ratio of loans per collector (FTE)[1]:	Approx 350
Definition of arrears & default	Any amount missed
Pre-arrears strategy: Do you contact the borrower to remind that the payment prior to account is due?	Yes
Pre-arrears strategy: If yes, how do you select the account to be called,	Behavioural analysis and proactive arrangement contact
Arrears strategy for 1-29 days delinquent (please select and if needed customise the relevant option)	From Day 1 - letter sent & collection calls (3 per day), supported with Field Calls and daily attempts at contact
Arrears strategy for 30 to 59 days delinquent (please select and if needed customise the relevant option)	From Day 30 - as above
Arrears strategy for 60 to 89 days delinquent (please select and if needed customise the relevant option)	From Day 60-90 Receiver-of-Rent appointed Simultaneous collections contact continues
Arrears strategy for 90 days or more delinquent to late stage (please select and if needed customise the relevant option)	Receiver-of-Rent appointed
Prioritisation rules for delinquent accounts:	Level of arrears, type of portfolio, payment type missed
Use of historical payment behaviour in the collection strategy:	Aged history used showing arrears now, previous month and previous year
Data enhancement if borrower is not contactable:	Field calls, directory enquiries, bank letters and trace companies
Reason for non-payment:	Arrears reason code data collected
Loss Mitigation and Asset Management Practices:	
Transfer of a loan to the late stage arrears team:	Receiver-of-Rent from Day 60 and Pre-Salvage where forecast loss at Day 60
Entities involved in late stage arrears:	Collections, Portfolio Relationship, Receiver, Field Team
Entities involved in loss mitigation	Portfolio Relationship, Pre-Salvage, Receiver, Litigation, Negligence review, external solcitors
Hours & days of operation:	Same as collections
Ratio of loans per collector (FTE):	Included in previous figure for collections
Analysis performed to assess/propose loss mitigation solutions:	Review including LTV, interest due vs. interest paid, pre-salvage review, information from PRM visits and negligence review
Types of loss mitigation solutions including percentage defined as the number of accounts which were 30+ delinquent for which one solution has been applied divided by the total number of accounts which were 30+ delinquent over the past 12 months.	N/a
Role of field agents:	Supporting Receiver-of-Rent in tenant contact and property management
Borrowers re-defaulting 90 days or more after loss mitigation:	N/a
Contact with borrower during the legal process:	N/a
Time from first default to litigation and from litigation to sale:	N/a
Average recovery rate on closed files, recovery time and change in price of properties sold:	N/a

Management and Staff	
Average experience in servicing or tenure with company:	Management 18 yrs, Collections staff 14 yrs and Customer Service staff 7 yrs
Yearly turnover rate:	1% in 12 months
Criteria for compensation/reward:	Basic salary and part incentive for collections staff
Training of new hires specific to the servicing function (i.e. excluding the company induction training):	Personalised training plan
Training for existing servicing staff:	Regular training including 2 sessions per week
Quality control and audit	
Responsibility of quality assurance:	Collection Managers
Number of files (and calls) per agent per month being monitored:	A random daily audit is undertaken by the Collection Managers in respect of Mandate, DPA PSA (problem, Solution Action)and the timing in respect of actioning certain accounts
Recording of quality assurance findings and analysis of causes:	Please see above
Frequency of operational audits for the servicing processes:	Yes - Please see above
Operating manual available to servicing staff:	Yes, this is available on a Lotus Notes Database
IT and Reporting	
Main software used and its operating manual:	ARIES is the core component of the Paragon First Mortgage systems that support all phases of flexible, repayment, endowment, rest or interest only mortgage operations, from initial application processing through servicing, accounting and collections. There are interfaces to the general ledger accounting System 21 and to various administrative systems used by finance and treasury operations. The software schedule is operated through ROBOT. A monthly process known as the collection run calculates the monthly interest owed by the customer, generates insurance premiums and creates an extract file of customer payments to be submitted to BACS. Overnight, weekly and monthly process produces reports and statistical information on redemptions, mortgage arrears and insurance premiums.
Tools/infrastructure available:	Please see above
Automatic tracking and reporting of specific characteristics:	Generic Event management System (GEMS)
Back-up server synchronisation and distance from main server:	Paragon uses two IBM iSeries (formerly known as AS/400) computers to operate all its product application, account administration and general ledger systems. The iSeries used for front line production is known as LEOPARD and is a RISC processor series 520 with 8Gb memory and 1Tb RAID disk. This server is located in the primary computer room in St Catherines Court (3.4 miles from the administration operations campus).
Frequency of disaster recovery plan test:	Tests are carried out on a monthly basis with a full test of the BCP taking place annually A full exercise schedule is signed off annually by the BC Working Group.
Main software used and its operating manual:	ARIES is the core component of the Paragon First Mortgage systems that support all phases of flexible, repayment, endowment, rest or interest only mortgage operations, from initial application processing through servicing, accounting and collections. There are interfaces to the general ledger accounting System 21 and to various administrative systems used by finance and treasury operations. The software schedule is operated through ROBOT. A monthly process known as the collection run calculates the monthly interest owed by the customer, generates insurance premiums and creates an extract file of customer payments to be submitted to BACS. Overnight, weekly and monthly process produces reports and statistical information on redemptions, mortgage arrears and insurance premiums.
Tools/infrastructure available:	Please see above
Automatic tracking and reporting of specific characteristics:	Generic Event management System (GEMS)
Securitisation related	
Securitised loans in the servicers portfolio	All of the buy to let assets (£8.4bn)as at Dec 13, with the exception of the mortgages in the PSFL Warehouse Facility (£1.4bn), Macquarie Warehouse Facility (£130mn) and Lloyds Warehouse Facility (£34mn) have been securitised into public deals.
Are defaulted loans in the securitisations checked for breach of representations and warranties?	Some cases are referred to the Securitisation Compliance area

» contacts continued from page 1

MOODY'S CLIENT SERVICES:

London: +44.20.7772.5454 clientservices.emea@moodys.com Monitoring: Monitor.rmbs@moodys.com

ADDITIONAL CONTACTS:

Frankfurt: +49.69.2222.7847 London: +44.20.7772.5454 Madrid: +34.91.414.3161 Milan: +39.023.6006.333 Paris: +33.1.7070.2229

Website: www.moodys.com

Report Number: SF371471

© 2014 Moody's Corporation, Moody's Investors Service, Inc., Moody's Analytics, Inc. and/or their licensors and affiliates (collectively, "MOODY'S"). All rights reserved.

CREDIT RATINGS ISSUED BY MOODY'S INVESTORS SERVICE, INC. ("MIS") AND ITS AFFILIATES ARE MOODY'S CURRENT OPINIONS OF THE RELATIVE FUTURE CREDIT RISK OF ENTITIES, CREDIT COMMITMENTS, OR DEBT OR DEBT-LIKE SECURITIES, AND CREDIT RATINGS AND RESEARCH PUBLICATIONS PUBLISHED BY MOODY'S ("MOODY'S PUBLICATIONS") MAY INCLUDE MOODY'S CURRENT OPINIONS OF THE RELATIVE FUTURE CREDIT RISK OF ENTITIES, CREDIT COMMITMENTS, OR DEBT OR DEBT-LIKE SECURITIES. MOODY'S DEFINES CREDIT RISK AS THE RISK THAT AN ENTITY MAY NOT MEET ITS CONTRACTUAL, FINANCIAL OBLIGATIONS AS THEY COME DUE AND ANY ESTIMATED FINANCIAL LOSS IN THE EVENT OF DEFAULT. CREDIT RATINGS DO NOT ADDRESS ANY OTHER RISK, INCLUDING BUT NOT LIMITED TO: LIQUIDITY RISK, MARKET VALUE RISK, OR PRICE VOLATILITY. CREDIT RATINGS AND MOODY'S OPINIONS INCLUDED IN MOODY'S PUBLICATIONS ARE NOT STATEMENTS OF CURRENT OR HISTORICAL FACT MOODY'S PUBLICATIONS MAY ALSO INCLUDE QUANTITATIVE MODEL-BASED ESTIMATES OF CREDIT RISK AND RELATED OPINIONS OR COMMENTARY PUBLISHED BY MOODY'S ANALYTICS, INC. CREDIT RATINGS AND MOODY'S PUBLICATIONS DO NOT CONSTITUTE OR PROVIDE INVESTMENT OR FINANCIAL ADVICE, AND CREDIT RATINGS AND MOODY'S PUBLICATIONS ARE NOT AND DO NOT PROVIDE RECOMMENDATIONS TO PURCHASE, SELL, OR HOLD PARTICULAR SECURITIES. NEITHER CREDIT RATINGS NOR MOODY'S PUBLICATIONS COMMENT ON THE SUITABILITY OF AN INVESTMENT FOR ANY PARTICULAR INVESTOR. MOODY'S ISSUES ITS CREDIT RATINGS AND PUBLISHES MOODY'S PUBLICATIONS WITH THE EXPECTATION AND UNDERSTANDING THAT EACH INVESTOR WILL. WITH DUE CARE, MAKE ITS OWN STUDY AND EVALUATION OF EACH SECURITY THAT IS UNDER CONSIDERATION FOR PURCHASE, HOLDING, OR SALE.

MOODY'S CREDIT RATINGS AND MOODY'S PUBLICATIONS ARE NOT INTENDED FOR USE BY RETAIL INVESTORS AND IT WOULD BE RECKLESS FOR RETAIL INVESTORS TO CONSIDER MOODY'S CREDIT RATINGS OR MOODY'S PUBLICATIONS IN MAKING ANY INVESTMENT DECISION. IF IN DOUBT YOU SHOULD CONTACT YOUR FINANCIAL OR OTHER PROFESSIONAL ADVISER.

ALL INFORMATION CONTAINED HEREIN IS PROTECTED BY LAW, INCLUDING BUT NOT LIMITED TO, COPYRIGHT LAW, AND NONE OF SUCH INFORMATION MAY BE COPIED OR OTHERWISE REPRODUCED, REPACKAGED, FURTHER TRANSMITTED, TRANSFERRED, DISSEMINATED, REDISTRIBUTED OR RESOLD, OR STORED FOR SUBSEQUENT USE FOR ANY SUCH PURPOSE, IN WHOLE OR IN PART, IN ANY FORM OR MANNER OR BY ANY MEANS WHATSOEVER, BY ANY PERSON WITHOUT MOODY'S PRIOR WRITTEN CONSENT.

All information contained herein is obtained by MOODY'S from sources believed by it to be accurate and reliable. Because of the possibility of human or mechanical error as well as other factors, however, all information contained herein is provided "AS IS" without warranty of any kind. MOODY'S adopts all necessary measures so that the information it uses in assigning a credit rating is of sufficient quality and from sources MOODY'S considers to be reliable including, when appropriate, independent third-party sources. However, MOODY'S is not an auditor and cannot in every instance independently verify or validate information received in the rating process or in preparing the Moody's Publications.

To the extent permitted by law, MOODY'S and its directors, officers, employees, agents, representatives, licensors and suppliers disclaim liability to any person or entity for any indirect, special, consequential, or incidental losses or damages whatsoever arising from or in connection with the information contained herein or the use of or inability to use any such information, even if MOODY'S or any of its directors, officers, employees, agents, representatives, licensors or suppliers is advised in advance of the possibility of such losses or damages, including but not limited to: (a) any loss of present or prospective profits or (b) any loss or damage arising where the relevant financial instrument is not the subject of a particular credit rating assigned by MOODY'S.

To the extent permitted by law, MOODY'S and its directors, officers, employees, agents, representatives, licensors and suppliers disclaim liability for any direct or compensatory losses or damages caused to any person or entity, including but not limited to by any negligence (but excluding fraud, willful misconduct or any other type of liability that, for the avoidance of doubt, by law cannot be excluded) on the part of, or any contingency within or beyond the control of, MOODY'S or any of its directors, officers, employees, agents, representatives, licensors or suppliers, arising from or in connection with the information contained herein or the use of or inability to use any such information.

NO WARRANTY, EXPRESS OR IMPLIED, AS TO THE ACCURACY, TIMELINESS, COMPLETENESS, MERCHANTABILITY OR FITNESS FOR ANY PARTICULAR PURPOSE OF ANY SUCH RATING OR OTHER OPINION OR INFORMATION IS GIVEN OR MADE BY MOODY'S IN ANY FORM OR MANNER WHATSOEVER.

MIS, a wholly-owned credit rating agency subsidiary of Moody's Corporation ("MCO"), hereby discloses that most issuers of debt securities (including corporate and municipal bonds, debentures, notes and commercial paper) and preferred stock rated by MIS have, prior to assignment of any rating, agreed to pay to MIS for appraisal and rating services rendered by it fees ranging from \$1,500 to approximately \$2,500,000. MCO and MIS also maintain policies and procedures to address the independence of MIS's ratings and rating processes. Information regarding certain affiliations that may exist between directors of MCO and rated entities, and between entities who hold ratings from MIS and have also publicly reported to the SEC an ownership interest in MCO of more than 5%, is posted annually at <u>www.moodys.com</u> under the heading "Shareholder Relations – Corporate Governance – Director and Shareholder Affiliation Policy."

For Australia only: Any publication into Australia of this document is pursuant to the Australian Financial Services License of MOODY'S affiliate, Moody's Investors Service Pty Limited ABN 61 003 399 657AFSL 336969 and/or Moody's Analytics Australia Pty Ltd ABN 94 105 136 972 AFSL 383569 (as applicable). This document is intended to be provided only to "wholesale clients" within the meaning of section 761G of the Corporations Act 2001. By continuing to access this document from within Australia, you represent to MOODY'S that you are, or are accessing the document as a representative of, a "wholesale client" and that neither you nor the entity you represent will directly or indirectly disseminate this document or its contents to "retail clients" within the meaning of section 761G of the Corporations Act 2001. MOODY'S credit rating is an opinion as to the creditworthiness of a debt obligation of the issuer, not on the equity securities of the issuer or any form of security that is available to retail clients. It would be dangerous for "retail clients" to make any investment decision based on MOODY'S credit rating. If in doubt you should contact your financial or other professional adviser.

